

WALL POCKET TABLES









The several types of Wall Pocket Systems are ideal to quickly and safely free up cafeteria spaces for other activities. When tables and benches are stored, a multi-purpose room is available. When needed, tables and benches can be unlocked and separated from the wall pocket for other uses.

The single depth Wall Pocket System consists of a wall pocket holding one table and two benches. The wall pockets are designed for RECESSED installation inside opening in the wall or AGAINST WALL. Wall pockets come in various depths, with a storage capacity of one or two sets of tables and benches.

As part of our offering, we can assist with a site survey, cafeteria layout options and competitive costs on delivery, installation and routine maintenance services.

Standard Features

- Lift Assist System utilizes compression springs for smooth, controlled and easy operations
- Multiple locking systems include primary and intermediate Track-Locks, Pocket Z-Lock automatically
 captures and align table and bench, keyed Mullion Lock secures table and benches in the stored
 position and adjustable Down Latch secures table and benches in the down position
- Superior quality include Wilsonart (-60) high pressure plastic laminate table and bench surfaces, EdgeGuard polyurea edge treatment, Poly II caster wheels and powdercoat metal finish

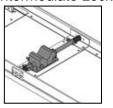
Lift Assist System



Pocket Z-Lock



Intermediate Lock



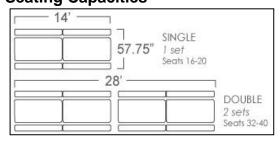
Mullion Lock



Down Latch



Seating Capacities



Optional Features

- Plywood core table top and bench seat
- Filler panel system
- 45 degree corner assembly
- Tripple and quad wall pocket depths

Non Standards

· Pockets, tables and benches available on request

WALL POCKET ONLY - RECESSED

Model No.	Pocket Depth	Rough Opening H x W x D	Pocket Size H x W x D	Table Storage	Seating Capacity	Weight (lbs)
86R031412	Single	87" x 60" x 6"	87 5/16" x 61 ¾" x 5 9/16"	1	16 - 20	355
86R031424	Double	87" x 60" x 11 ½"	87 5/16" x 61 ¾" x 11 1/8"	2	32 - 40	412

WALL POCKET ONLY – AGAINST WALL

Model No.	Pocket Depth	Pocket Size – Sloped Top Standard H (rear) / H (front) x W x D	Table Storage	Seating Capacity	Weight (lbs)
87A031412	Single	89 13/16" / 87 5/16" x 61 ¾" x 6"	1	16 - 20	373
87A031424	Double	89 13/16" / 87 5/16" x 61 ¾" x 11 9/16"	2	32 - 40	452

INDIVIDUAL TABLE

Model No.	Description	Open Dimension L x H x W	Weight (lbs)	
40M03293014	Wall Pocket Table	168" x 29" x 30"	200	

INDIVIDUAL BENCH

Model No.	Description	Open Dimension L x H x W	Weight (lbs)	
42M03171214	Wall Pocket Bench	168" x 17" x 12"	100	

Standard Colour Selections

Plastic Laminate Surface












Grey Glace

Golden Oak Harvest Maple Fusion Maple Montana Walnut

Black EdgeGuard





Actual colours and patterns may vary. Please refer to sample chips.